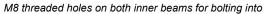
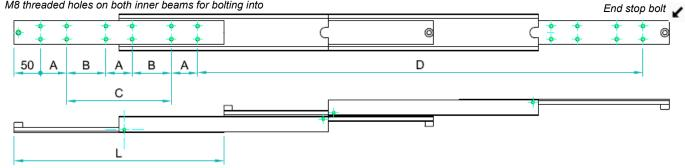
Professional Range - Stainless Steel Super Extension Telescopic Slide Type: SDDTS-60 Version: 2023/1

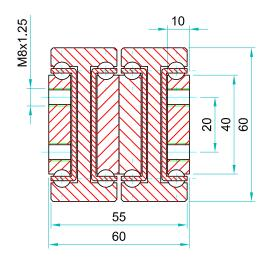
SDDTS-60











SDDTS-60 weighs 20.84 kg/m. Sold as singles				Drilling pattern		
Part Number	Closed Length: L	Extension Length: D	Load per Pair: kg	"A"	"B"	"C"
4015.SDDTS060.0300	300	600	174	50	-	100
4015.SDDTS060.0350	350	700	177	50	-	150
4015.SDDTS060.0400	400	800	180	50	-	200
4015.SDDTS060.0450	450	900	183	50	-	250
4015.SDDTS060.0500	500	1000	186	50	-	300
4015.SDDTS060.0550	550	1100	189	50	-	350
4015.SDDTS060.0600	600	1200	192	50	-	400
4015.SDDTS060.0650	650	1300	190	50	200	-
4015.SDDTS060.0700	700	1400	189	50	225	-
4015.SDDTS060.0750	750	1500	187	50	250	-
4015.SDDTS060.0800	800	1600	186	50	275	-
4015.SDDTS060.0850	850	1700	184	50	300	-
4015.SDDTS060.0900	900	1800	183	50	325	-
4015.SDDTS060.0950	950	1900	182	50	350	-
4015.SDDTS060.1000	1000	2000	180	50	375	-
4015.SDDTS060.1050	1050	2100	174	50	400	-
4015.SDDTS060.1100	1100	2200	168	50	425	-
4015.SDDTS060.1150	1150	2300	162	50	450	-
4015.SDDTS060.1200	1200	2400	156	50	475	-
4015.SDDTS060.1250	1250	2500	150	50	500	-
4015.SDDTS060.1300	1300	2600	144	50	525	-
4015.SDDTS060.1350	1350	2700	138	50	550	-
4015.SDDTS060.1400	1400	2800	132	50	575	-



Professional Range - Stainless Steel Super Extension Telescopic Slide Type: SDDTS-60 Version: 2023/1

SDDTS-60





If mounting on the indirect axis, flat, as in the image above, reduce the load capacity by 60-80% and allow for increased deflection, or contact our engineers to request accurate FEA load analysis for OEM projects. We load rate per fully extended pair of slides on the direct axis, upright, with uniform loading across the beams. If load capacities need to be increased, please contact us for technical advice.

 Material: All austenitic stainless steel parts

 Beams: Stainless 316L (1.4404) precision milled

 Ball bearings: Stainless 316L (1.4404)

 Ball cages: Stainless 316L (1.4404)

 End bolts & stopping pins: Stainless A2 304 (1.4301)

 Surface treatment: Polished

 Temperature range: Cryogenic to ≈800° C with suitable lubrication & material yield strength reduction

 Lubrication: We apply and recommend lithium based EP3 grease for general applications. High & low temp grease upon request

 Thread pitches: As per end profile image - coarse

Options: 'F' - One mounting beam countersunk 'FF' - Both beams countersunk 'V' - V shaped raceways (bi-directional slides)

Bespoke length, drilling pattern & extension on request



The maximum safe working load is stated for a fully extended pair of slides, mounted upright. Use all fixing holes and spread the load evenly across the inner beam. Flat mounting: Reduce the load by 60-80%. We recommend the use of strong L brackets for under or floor mount. Deflection is calculated at approx 1% of the closed length, at or near full load capacity.



'Global Company, Global Reach'

Unit 9, Gledrid Industrial Park, Chirk, Wrexham, LL14 5DG / Tel: +44 (0)1691 770303 / Fax: +44 (0)1691 776900 / Email: info@gsfslides.com